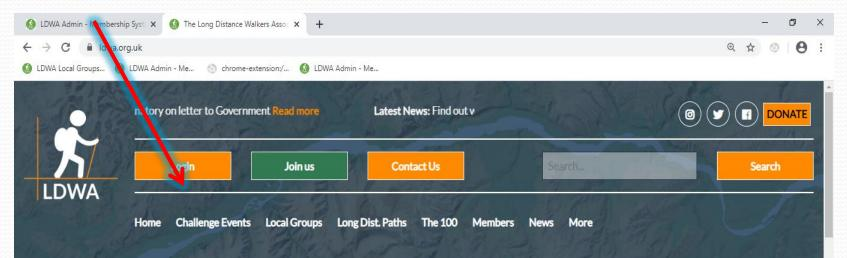


Guide to using your LDWA Membership Page

Julia Warman Membership Secretary Email: membership@ldwa.org.uk Tel: 01274 774 306 (between 6pm and 10pm)

LDWA webpage



0 🔄 💴 🤌 🧿 🚍 🐋

The Long Distance Walkers Association

The LDWA is an Association of people with the common interest of walking long distances in rural, urban, mountainous or moorland areas. By joining the LDWA, you will meet other like-minded long distance walkers and gain access to information on walking events and long distance walking routes all over the UK. Some of our members like to participate in our many challenge events, with distances ranging from 20 to 100 miles. Others like to walk along long distance paths over several days, whilst many of our members like to socialise as they walk with one of our 43 geographic groups.

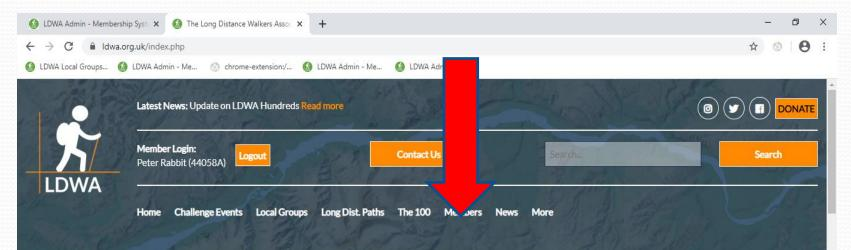


Join us

Login – with Membership No or Email address and Password

🚯 LDWA Admin - Members	ship Syst 🗴 🙆 Members Area Log In 🛛 🗙 🕂	- 0 ×						
← → C 🔒 Idwa.d	.org.uk/membership/login/login.php	• • • • •						
🚯 LDWA Local Groups 🔇	🔕 LDWA Admin - Me 💿 chrome-extension:/ 🚳 LDWA Admin - Me 🚳 LDWA Admin - Me							
	Latest News: Update on Coronavirus : 23 March 2020 Read more							
LDWA	Member Login: Peter Rabbit (44058A)	Search						
	Home Challenge Events Local Groups Long Dist. Paths The 100 Members News More							
Membership Area								
Access to the LDWA Members Area functions is only available to existing LDWA members. If you are not yet a member then you can join via the Membership section of our web site.								
All existing members	rs of the LDWA should have been issued with a password to allow them to access the Members Area. If you have lost or forgotten your Password then click " link for instructions of how to get a new one sent to you.							
Email Address or Me	embership No:							
44058A								
Password:		ļ						
Type here to s		(4)) 📾 🌈 29/03/2020 🔁						

Once Logged in click on "Members"



🌔 🚍 🔂 🖄

Welcome to

The Long Distance Walkers Association

The LDWA is an Association of people with the common interest of walking long distances in rural, urban, mountainous or moorland areas. By joining the LDWA, you will meet other like-minded long distance walkers and gain access to information on walking events and long distance walking routes all over the UK. Some of our members like to participate in our many challenge events, with distances ranging from 20 to 100 miles. Others like to walk along long distance paths over several days, whilst many of our members like to socialise as they walk with one of our 43 geographic groups.

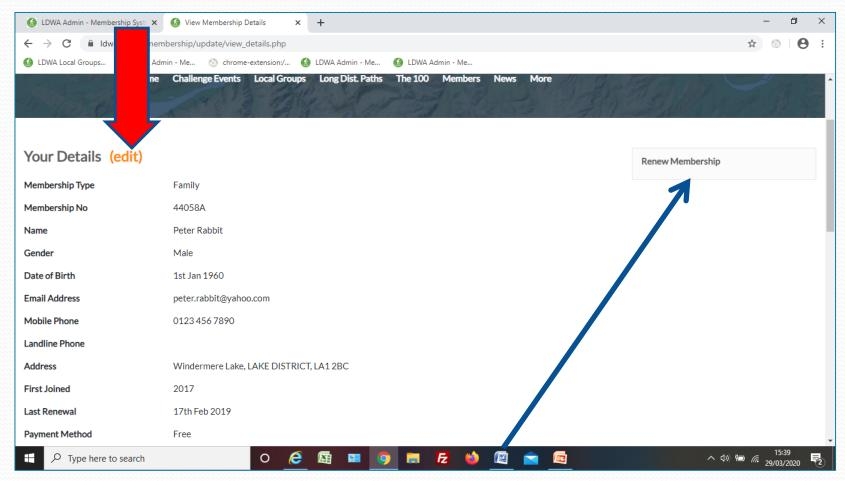
0

e

6



Click on View/Edit Details – you can change any of your details here (eg address, tel no, surname)



You will also note on this page you can renew membership

Scroll down on the same Screen and you have these choices

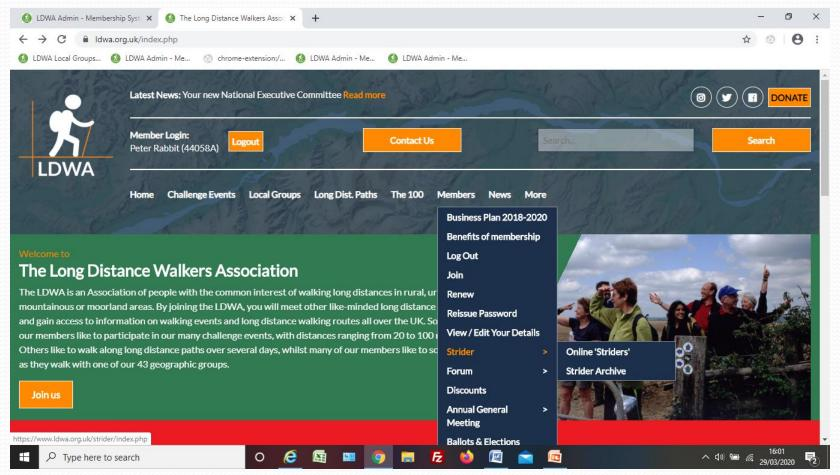
🙆 LDWA Admin - Membership Syste 🗙	6 View Membership Details × +	- 0 ×
← → C 🔒 Idwa.org.uk/mem	bership/update/view_details.php	€ ☆ ⊗ 🕒 :
🔕 LDWA Local Groups 🔕 LDWA Adm	iin - Me 💿 chrome-extension:/ 🚳 LDWA Admin - Me	
Local Group Membe	rships (edit)	
regular led walks, organise challe news and other information. Loc	s across Britain, which provide an ideal way to get to know other long distance walkers. Groups put on ange walks and arrange social events. Many groups produce their own newsletters with local walking al Groups are a vital part of the LDWA, but are autonomous with their own committees. LDWA Members up as a Full member and as many local groups as they wish as Associated members:	
Local Group Membership	West Yorkshire	
Associated Groups Membership:	Calderdale, East Lancashire, Lakeland, South Rennine	
Email Preferences (edit	
To keep all our members updated These will only be used to convey	l with urg ont news and local group news the LDWA has developed bulk emailing lists to our members. v important information. Note that your email address will never be passed onto any third party A and its affiliated local groups. Your current preferences are:	
LDWA National Email List	Yes	
Local Group Email List	Yes	
Associated Groups Email Lists	Yes	
P Type here to search		^ 중 q× 혐 와 19:32 03/03/2020
	This is where you can upda	

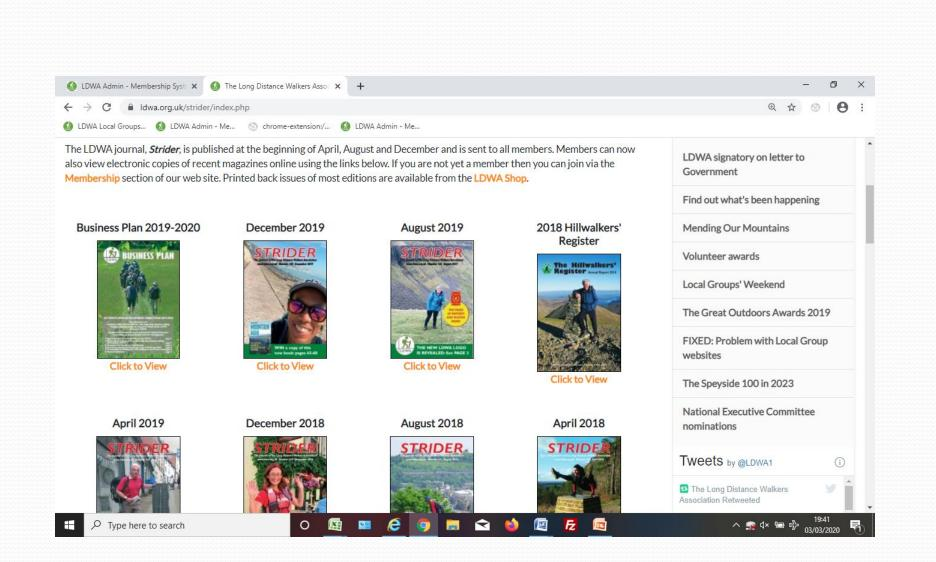
password to a password of your choice – click on Email Preferences (Edit)

Click to change password and simply update and save

🚯 LDWA Admin - Membership Syst: 🗙 🚯 Email Preferences X +	– 0 ×		
← → C	९ ☆ ⊗ 😝 :		
🔕 LDWA Local Groups 🔞 LDWA Admin - Me 💿 chrome-extension:/ 🚯 LDWA Admin - Me			
Home Challenge Events Local Groups Long Dist. Paths The 100 Members News More			
Email Preferences	Change Password		
To keep all our members updated with urgent news and local group news the LDWA has developed bulk emailing lists to our members. These will only be used to convey important information. To choose who can contact you by email please update your details below. Note that your email address will never be passed onto any third party organisation outside of the LDWA and its affiliated local groups.	Update Your Details		
There are three types of email lists you can subscribe to:	Email Preferences		
 LDWA National Email List - This will be used for sending out emails from the national committee. Generally these will be for significant items of news which have come out after the Strider deadline has passed, as Strider will continue to be the main form of communication between the national committee and our members. Local Group Email List - This will be used for sending out emails from your own local group. Not all local groups will be using this facility, but if yours does then this option allows you to opt in or out of receiving these emails. Associated Groups Email Lists - This will be used for sending out emails from any other local groups <i>you have chosen to be associated with</i>. This will allow other local groups to email you about any events or activities they are staging which might be of interest to you. 			
Membership No 3861	へ 🕿 🕼 悔 🔐 19:36		

View Strider Online (if you want to unsubscribe from mailing list & just read online let me know)

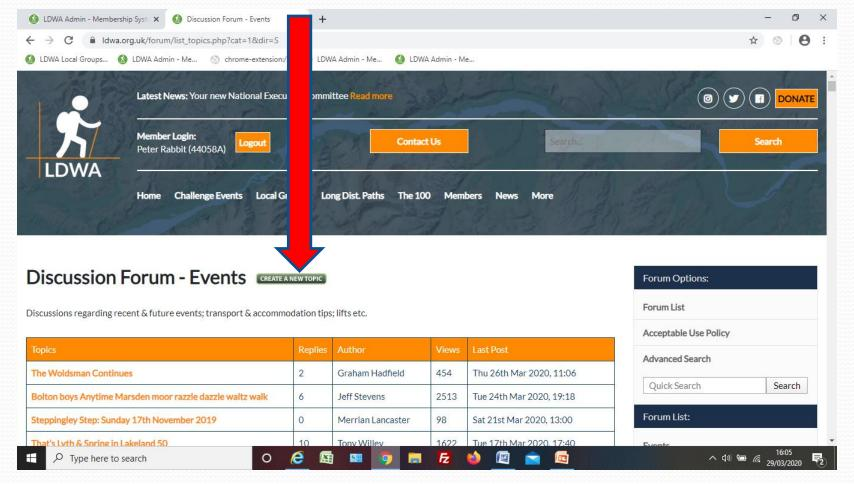




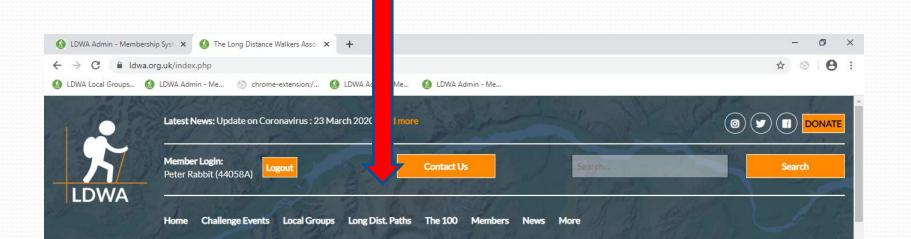
A whole host of options under the "Members" tab



Click on the Forum – select one of the Topics – have a look round – "Create a New Topic" or respond to an existing topic



Accessing Long Distance Paths Info



🧿 🔚 🛃

M

(2)

Welcome to

The Long Distance Walkers Association

The LDWA is an Association of people with the common interest of walking long distances in rural, urban, mountainous or moorland areas. By joining the LDWA, you will meet other like-minded long distance walkers and gain access to information on walking events and long distance walking routes all over the UK. Some of our members like to participate in our many challenge events, with distances ranging from 20 to 100 miles. Others like to walk along long distance paths over several days, whilst many of our members like to socialise as they walk with one of our 43 geographic groups.

0

e

Join us

Downloads – GPX files etc – only able to download if a member.

🚯 LDWA Admin - Membership Syst 🗙 🚯 Coast to Coast (Wainwright) - LD 🗙 🕂	– ø ×										
C Idwa.org.uk/ldp/members/show_path.php?menu_type=S&path_name=Coast+to+Coast+%28Wainwright%29 IDWA Local Groups LDWA Admin - Me											
Downloads: GPX Route File Coast to Coast (Wainwright) GPX Exchange Format Route File Last Updated 24/06/2018 22:38:18 MemoryMap Route File Coast to Coast (Wainwright) Memory Map Route File Last Updated 24/06/2018 22:38:18 Tracklogs Route File Coast to Coast (Wainwright) Tracklogs Route File Last Updated 24/06/2018 22:38:55											

Route Profile:

293.4 km (182.3 miles) 8,606 m (28,235 ft) ascent 775 m (2,543 ft) maximum height



(click to enlarge)

Quid	ck links								Conta	ict us						
Home Accommodation			Shop					The Long Distance Walkers Association								
Challenge Events Hill		Hillwalkers/Trails		Contact us					Bellevue, Princes Street, Ulverston, Cumbria, LA12 7NB					5	•	
	$ \mathcal{P} $ Type here to search		0	6		<u>9</u>	9		Æ		6				^ <>>> 12/03/2020 €	